# The WISHIN Network Expansion and Future Plans

# WISHIN Network Expansion: 2020-2024

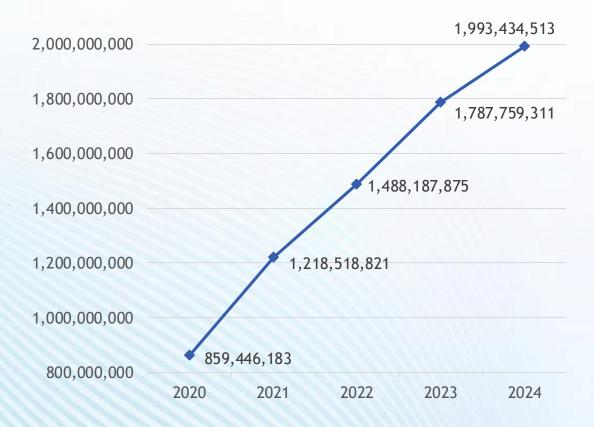
2020

2024

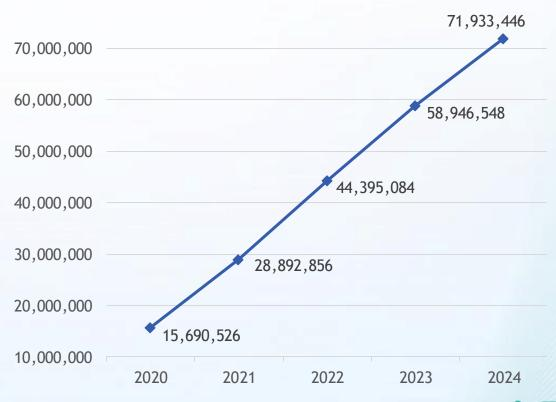
State	Counties	Sites of Care	Counties	Sites of Care	Sites Added
Wisconsin	66	1,734	67	2,110	376
Illinois	8	37	9	43	6
Iowa	-	-	2	4	2
Michigan	3	9	3	10	1
Minnesota (Direct Messaging only)	7	42	8	46	4
Totals	84	1,822	89	2,213	391

## WISHIN Pulse Data: 2020-2024

### ADTs: Almost 2 Billion!

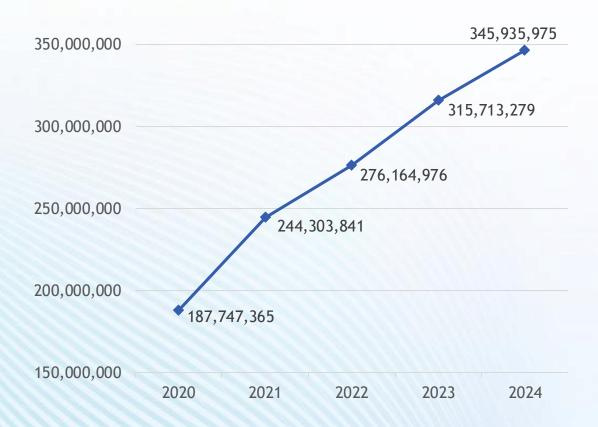


### Care Summaries: Added 50+ Million

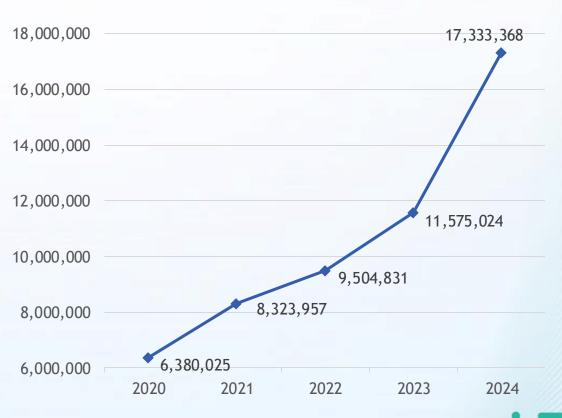


## WISHIN Pulse Data: 2020-2024

### Lab/Path: Added 150+ Million

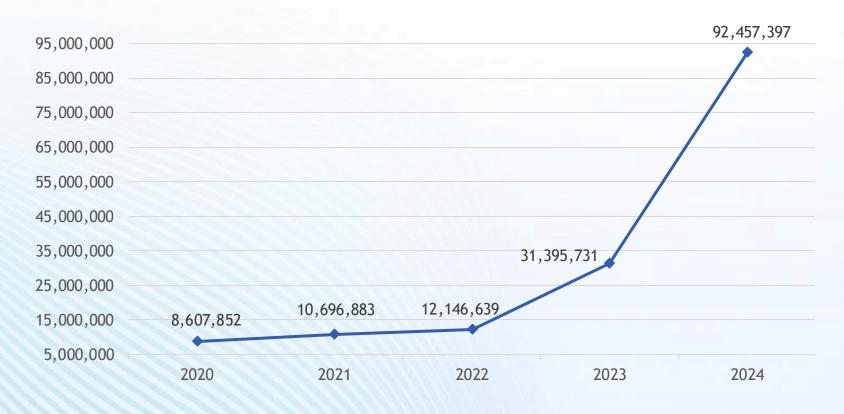


### Radiology: Added 10+ Million



## WISHIN Pulse Data: 2020-2024

Clinical Notes: Added 80+ Million



- Clinical Notes are the mostrequested type of data from WISHIN Pulse users
- Added over 60 million records in 2024!

# WISHIN Pulse Data: Coming Soon!

### Before the end of 2024:

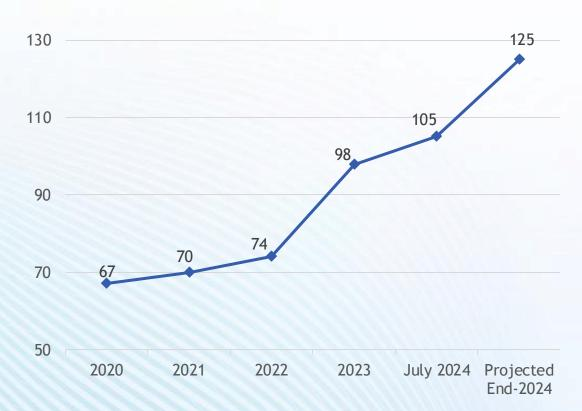
- More types of data from Bellin, ThedaCare, Froedtert, UW Health, SSM Health, Ascension, Children's Wisconsin
- Data from Gundersen, Fort Healthcare, HSHS, Unity Point (including Meriter),
   Beloit Health, Orthopaedic Hospital of Wisconsin, Cumberland Health

### Early 2025:

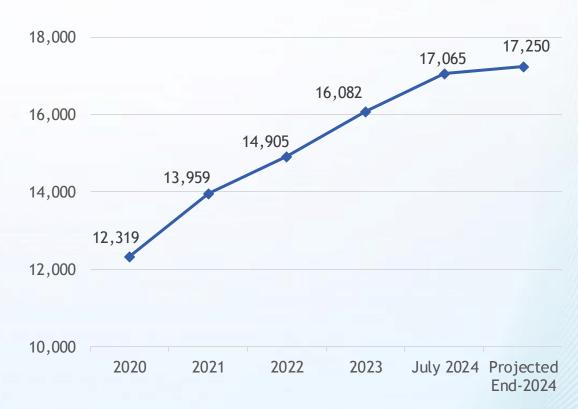
- Wisconsin Department of Corrections facilities
- Deeper integration with ImageTrend

## WISHIN Pulse Use: 2020-2024

### Organizations Actively using Pulse

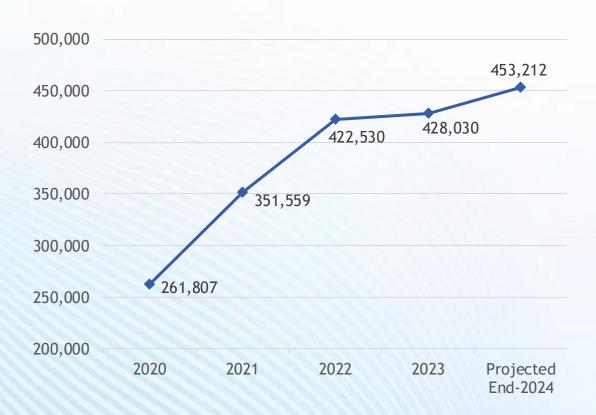


### **WISHIN Pulse User Accounts**

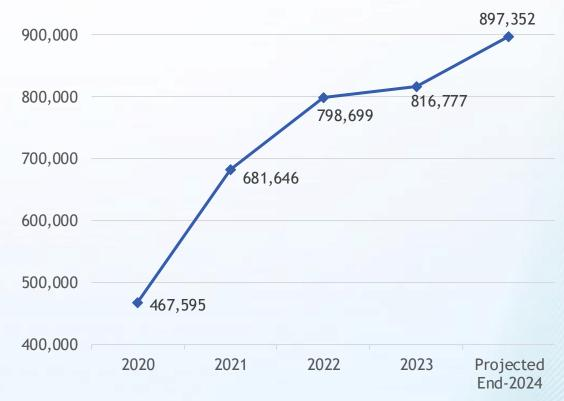


## WISHIN Pulse Use: 2020-2024

### **WISHIN Pulse Logins**

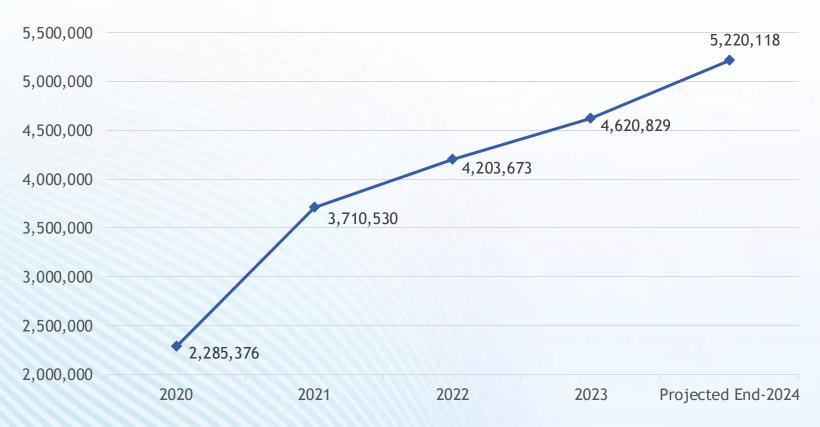


### **WISHIN Pulse Queries**



## WISHIN Pulse Use: 2020-2024


### **WISHIN Pulse Records Viewed**



- 2024 projected usage based upon average monthly usage to-date and increase in orgs/users
- To gain access to the WISHIN Pulse portal, contact: wishin.support@wishin.org

# WISHIN New Services and WISHIN 2.0

## **WISHIN New Services: DAV Status**



- NCQA Data Aggregator Validation (DAV) status since 2022
- Most recent certification on data through Dec 2024
- Includes 1,230 sites of care for hospital, outpatient, and diagnostic information
- Epic, eClinicalWorks, Cerner, NextGen, Meditech
- Next cohort will expand to add newly-live customers and data types

# WISHIN New Services: eCR Support

Through WISHIN's HISP (Direct Secure Messaging), supporting electronic Case Reporting

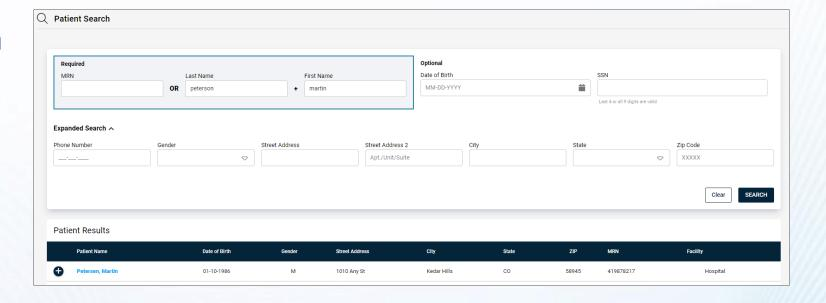
12

- Live with Epic organizations using WISHIN's HISP
- Working with Meditech customers using WISHIN's HISP

## WISHIN 2.0: New Features

## **Expanded Patient Search**

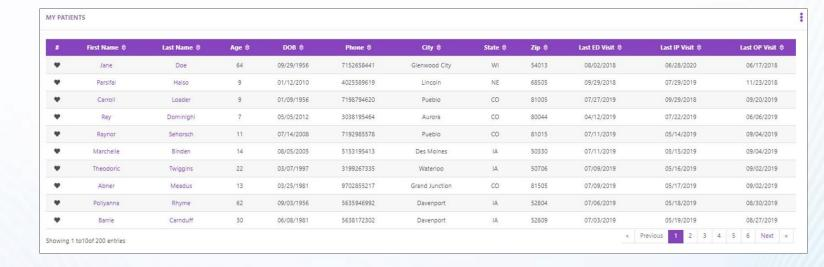
- MRN or name
- Date of birth
- Phone number
- Address



## WISHIN 2.0: New Features

## My Patients List

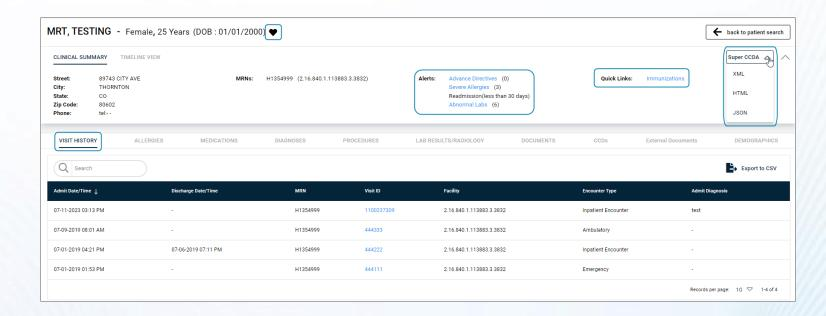
- Dashboard of patients
- Links to medical record
- Last visit information
- Sortable



## WISHIN 2.0: New Features

## Visit History and Tabs

- Alerts for important information
- Quick links to external integrations
- "Super CCDA"
- List views are exportable to
   .csv



## WISHIN 2.0 - New Features

### **Timelines and Trends**

- Visit history plotted on timelines
- Lab results shown with trends
- All plot points have links to details



Q Search Lab result trends						
Test Name ↑	Recent Result Date	Most Recent Result	Units	Flag	Trend	
Albumin	07/03/2024	2.0	g/dL	-	•	
ALBUMIN	07/06/2019	5.4	g/dL	•		
ALP	07/06/2019	128	U/L	•		
ALT (SGPT)	07/06/2019	38	U/L	•		
Anion Gap	07/03/2024	5	mmol/L			
AST (SGOT)	07/06/2019	22	U/L	•		
BASOPHILS	07/06/2019	0.7	%	•		
BILIRUBIN TOTAL	07/06/2019	0.7	mg/dL	•		
Bilirubin.total [Mass/volume] in Urine by Test strip	02/26/2024	0.4586629473254581	mg/dL	-	•	
BUN	07/03/2024	36	mg/dL			
					Records per page: 10 🗢 1	
WALLEY AND THE STREET		_				

## WISHIN 2.0 - New Features

## **Key Indicators**



# WISHIN 2.0 Powered by Ninja Universe<sup>TM</sup>

Ninja Universe helps HIEs smoothly transition from transactional data intermediaries to population health enablers.

# WISHIN 2.0 Powered by Ninja Universe<sup>TM</sup>



#### **Data Broker**

- ADTs
- CCDAs
- Lab and path reports
- RAD reports
- EKGs
- ePDMP
- SDoH



# Health Data Utility/Population Health Enabler

- Order/results delivery
- Community health record
- NCQA quality measures reporting
- Public Health reporting
- Inter-network exchange/eHealth Exchange
- Population/predictive analytics

# Thank you!